AASTEX (V6.1) EXAMPLE ARTICLE FOR AUTHOREA

Matteo Cantiello, 1 Josh Nicholson, 2 Alberto Pepe, 2 Deyan Ginev, 2 Greg Schwarz, 3 and Julie Steffen 3

Abstract

This example manuscript is intended to serve as a tutorial and template for authors to use when writing their own AAS Journal articles with Authorea. The manuscript includes a history of AASTeX and documents the new features in the previous version, 6.0, as well as the new features in version 6.1. This manuscript includes figure and table examples to illustrate these new features. Authorea features a rich text editor so that you can write in LaTeX, Markdown, or rich text and render directly on the web. Authorea supports and renders the vast majority of LaTeX notation needed for AAS Journal articles. A few features provided by AASTex v6.1. that are not available in Authorea have been listed in this document. Authors are welcome replace the text, tables, figures, and bibliography with their own and submit the resulting manuscript to the AAS Journals peer review system. The first lesson in the tutorial is to remind authors that the AAS Journals, the Astrophysical Journal (ApJ), the Astrophysical Journal Letters (ApJL), and Astronomical Journal (AJ), all have a 250 word limit for the abstract. If you exceed this length the Editorial office will ask you to shorten it.

¹Simons Foundation

² Authorea Team

³American Astronomical Society

1. INTRODUCTION

LaTeX ¹ is a document markup language that is particularly well suited for the publication of mathematical and scientific articles (Lamport 1994). LaTeX was written in 1985 by Leslie Lamport who based it on the TeX typesetting language which itself was created by Donald E. Knuth in 1978. In 1988 a suite of LaTeX macros were developed to investigate electronic submission and publication of AAS Journal articles (Hanisch & Biemesderfer 1989). Shortly afterwards, Chris Biemesdefer merged these macros and more into a LaTeX 2.08 style file called AASTeX. These early AASTeX versions introduced many common commands and practices that authors take for granted today. Substantial revisions were made by Lee Brotzman and Pierre Landau when the package was updated to v4.0. AASTeX v5.0, written in 1995 by Arthur Ogawa, upgraded to LaTeX 2e which uses the document class in lieu of a style file. Other improvements to version 5 included hypertext support, landscape deluxetables and improved figure support to facilitate electronic submission. AASTeX v5.2 was released in 2005 and introduced additional graphics support plus new mark up to identifier astronomical objects, datasets and facilities.

In 1996 Maxim Markevitch modified the AAS preprint style file, aaspp4.sty, to closely emulate the very tight, two column style of a typeset Astrophysical Journal article. The result was emulateapj.sty. A year later Alexey Vikhlinin took over development and maintenance. In 2001 he converted emulateapj into a class file in LaTeX 2e and in 2003 Vikhlinin completely rewrote emulateapj based on the APS Journal's RevTEX class.

During this time emulateapj gained growing acceptance in the astronomical community as it filled an author need to obtain an approximate number of manuscript pages prior to submission for cost and length estimates. The tighter typeset also had the added advantage of saving paper when printing out hard copies.

Even though author publication charges are no longer based on print pages 2 the emulateapj class file has proven to be extremely popular with AAS Journal authors. An informal analysis of submitted LaTeX manuscripts in 2015 revealed that $\sim 65\%$ either called emulateapj or have a commented emulateapj classfile call indicating it was used at some stage of the manuscript construction. Clearly authors want to have access to a tightly typeset version of the article when corresponding with co-authors and for preprint submissions.

When planning the next AASTeX release the popularity of emulateapj played an important roll in the decision to drop the old base code and adopt and modify emulateapj for AASTeX v6.+ instead. The change brings AASTeX inline with what the majority of authors are already using while still delivering new and improved features. AASTeX v6.0 and v6.1 were written by Amy Hendrickson and released in January and October 2016, respectively.

¹ http://www.latex-project.org/

² see Section 7 in the Appendix for more details about how current article costs are calculated.

The rest of this article provides information and examples on how to create your own AAS Journal manuscript with v6.1. Special emphasis is placed on how to use the full potential of AASTeX v6+. The next section describes the different manuscript styles available and how they differ from past releases. Section 3 describes how tables and figures are placed in a LaTeX document. Specific examples of tables, Section 3.1, and figures, Section ??, are also provided. Section 4 discusses how to display math and incorporate equations in a manuscript. The last section, 5, shows how recognize software and external data as first class references in the manuscript bibliography. An appendix is included to show how to construct one and provide some information on how article charges are calculated. Additional information is available both embedded in the comments of this LaTeX file and in the online documentation at http://journals.aas.org/authors/aastex.html.

2. MANUSCRIPT STYLES

The default style in AASTeX v6.1 is a tight single column style, e.g. 10 point font, single spaced. The single column style is very useful for article with wide equations. It is also the easiest to style to work with since figures and tables, see Section 3, will span the entire page, reducing the need for address float sizing.

3. FLOATS

Floats are non-text items that generally can not be split over a page. They also have captions and can be numbered for reference. Primarily these are figures and tables but authors can define their own. LaTeX tries to place a float where indicated in the manuscript but will move it later if there is not enough room at that location, hence the term "float". Authors are encouraged to embed their tables and figures within the text as they are mentioned. Please do not place the figures and text at the end of the article as was the old practice. Editors and the vast majority of referees find it much easier to read a manuscript with embedded figures and tables. Depending on the number of floats and the particular amount of text and equations present in a manuscript the ultimate location of any specific float can be hard to predict prior to compilation. It is recommended that authors **not** spend significant time trying to get float placement perfect for peer review. The AAS Journal's publisher has sophisticated typesetting software that will produce the optimal layout during production.

3.1. Tables

Tables can be constructed with LaTeX's standard table environment or the AAS-TeX's deluxetable environment. The deluxetable construct handles long tables better but has a larger overhead due to the greater amount of defined mark up used set up and manipulate the table structure. The choice of which to use is up to the author. Examples of both environments are used in this manuscript. Table 1 is a simple deluxetable example that gives the approximate changes in the subscription

Table 1. ApJ costs from 1991 to 2013^a

Year	Subscription	Publication
	$\cos t$	$\rm charges^b$
	(\$)	(\$/page)
1991	600	100
1992	650	105
1993	550	103
1994	450	110
1995	410	112
1996	400	114
1997	525	115
1998	590	116
1999	575	115
2000	450	103
2001	490	90
2002	500	88
2003	450	90
2004	460	88
2005	440	79
2006	350	77
2007	325	70
2008	320	65
2009	190	68
2010	280	70
2011	275	68
2012	150	56
2013	140	55

^aAdjusted for inflation

NOTE—Note that \colnumbers does not work with the vertical line alignment token. If you want vertical lines in the headers you can not use this command at this time.

 $^{^{}b}$ Accounts for the change from page charges to digital quanta in April, 2011

costs and author publication charges from 1991 to 2013. Tables longer than 200 data lines and complex tables should only have a short example table with the full data set available in the machine readable format. The machine readable table will be available in the HTML version of the article with just a short example in the PDF. Authors are required to indicate to the reader where the data can be obtained in the table comments. Suggested text is given in the comments of Table 2. Authors are encouraged to create their own machine readable tables using the online tool at http://authortools.aas.org/MRT/upload.html.

3.2. General figures

Authors can include a wide number of different graphics with their articles in GIF, PNG, JPG, EPS or portable document format (PDF). These range from general figures all authors are familiar with to new enhanced graphics that can only be fully experienced in HTML. The later include animations, figure sets and interactive figures. Figure ?? is an example which uses the data from Table 1. Figure 2 shows the Swift/XRT X-ray light curves of a recurrent novae.

Authors are encouraged to use an online tool at http://authortools.aas.org/FIGSETS/make-figset.html to generate their own specific figure set mark up to incorporate into their LaTeX articles.

3.3. Animations

Authors may include animations in their articles. A single still frame from the animation should be included as a regular figure to serve as an example. The associated

UT start time ^a	amp; MJD start time ^a	amp; Seeing	amp; Filter	amp; Inst.
(YYYY-mm-dd)	amp; (d)	amp; (arcsec)	amp;	amp;
2012-03-26	amp; 56012.997	$amp; \sim 0.''5$	amp; $H\alpha$	amp; NOT
2012-03-27	amp; 56013.944	$amp; 1.^{\prime\prime}5$	amp; grism	$\mathrm{amp;SMARTS}$
2012-03-28	amp; 56014.984	$amp; \cdots$	amp; F814M	amp; HST
2012-03-30	amp; 56016.978	$amp; 1.^{\prime\prime}5 \pm 0.25$	amp; B&C	amp; Bok

Table 2. Column math mode in an observation log

NOTE—The "C" command column identifier in the 3 column turns on math mode for that specific column. One could do the same for the next column so that dollar signs would not be needed for $H\alpha$ but then all the other text would also be in math mode and thus typeset in Latin Modern math and you will need to put it back to Roman by hand. Note that if you do change this column to math mode the dollar signs already present will not cause a problem. Table 2 is published in its entirety in the machine readable format. A portion is shown here for guidance regarding its form and content.

^aAt exposure start.

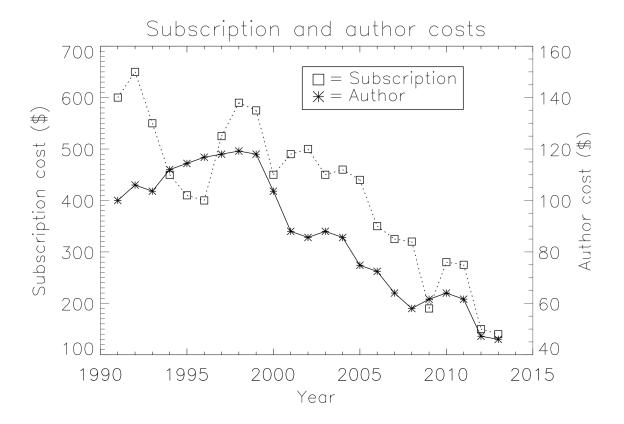


Figure 1. This is a caption

figure caption should indicate to the reader exactly what the animation shows and that the animation is available online.

3.4. Interactive figures

Interactive figures give the reader the ability to manipulate the information contained in an image which can add clarity or help further the author's narrative. These figures consist of two parts, the figure file in a specific format and a javascript and html frame work that provides the interactive control. An example of an interactive figure is a 3D model. The underlying figure is a X3D file while x3dom.js is the javascript driver that displays it. An author created interface is added via a html wrapper. The first 3D model published by the AAS Journals using this technique was Vogt (2014). Authors should consult the online tutorials for more information on how to construct their own interactive figures.

As with animations authors should include a non-interactive regular figure to use as an example. The example figure should also indicate to the reader that the enhanced figure is interactive and can be accessed online.

4. DISPLAYING MATHEMATICS

Mathematics can be displayed either within the text, e.g. $E = mc^2$, or separate from in an equation. In order to be properly rendered, all inline math text has to be

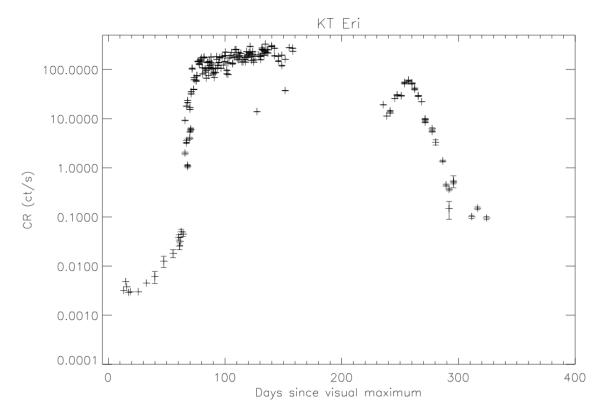


Figure 2. The Swift/XRT X-ray light curve for the first year after outburst of the suspected recurrent nova KT Eri. At a maximum count rate of 328 ct/s, KT Eri was the brightest nova in X-rays observed to date.

declared by surrounding the math by dollar signs (\$). A complex equation example with inline math as part of the explanation follows.

$$\bar{v}(p_2, \sigma_2) P_{-\tau} \hat{a}_1 \hat{a}_2 \cdots \hat{a}_n u(p_1, \sigma_1), \tag{1}$$

where p and σ label the initial e^{\pm} four-momenta and helicities ($\sigma = \pm 1$), $\hat{a}_i = a_i^{\mu} \gamma_{\nu}$ and $P_{\tau} = \frac{1}{2}(1 + \tau \gamma_5)$ is a chirality projection operator ($\tau = \pm 1$). This produces a single line formula. LaTeX will auto-number this and any subsequent equations. If no number is desired then the equation call should be replaced with displaymath.

5. SOFTWARE AND THIRD PARTY DATA REPOSITORY CITATIONS

The AAS Journals would like to encourage authors to change software and third party data repository references from the current standard of a footnote to a first class citation in the bibliography. As a bibliographic citation these important references will be more easily captured and credit will be given to the appropriate people.

The first step to making this happen is to have the data or software in a long term repository that has made these items available via a persistent identifier like a Digital Object Identifier (DOI). A list of reposito-

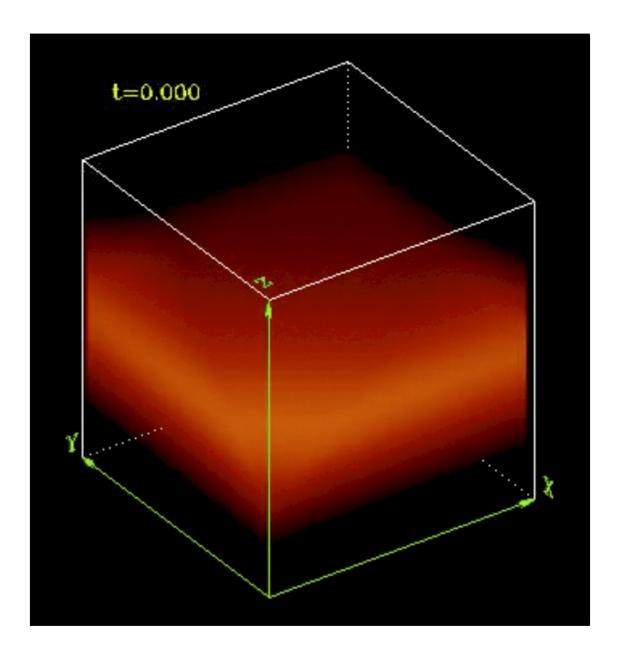


Figure 3. Example image from the animation which is available in the electronic edition.

ries that satisfy this criteria plus each one's pros and cons are given at https://github.com/AASJournals/Tutorials/tree/master/Repositories.

6. APPENDIX INFORMATION

Appendices can be broken into separate sections just like in the main text. The only difference is that each appendix section is indexed by a letter (A, B, C, etc.) instead of a number. Likewise numbered equations have the section letter appended. Here is an equation as an example.

$$I = \frac{1}{1 + d_1^{P(1+d_2)}} \tag{2}$$

Appendix tables and figures should not be numbered like equations. Instead they should continue the sequence from the main article body.

7. AUTHOR PUBLICATION CHARGES

Finally some information about the AAS Journal's publication charges. In April 2011 the traditional way of calculating author charges based on the number of printed pages was changed. The reason for the change was due to a recognition of the growing number of article items that could not be represented in print. Now author charges are determined by a number of digital "quanta". A single quantum is 350 words, one figure, one table, and one enhanced digital item. For the latter this includes machine readable tables, figure sets, animations, and interactive figures. The current cost is \$27 per word quantum and \$30 for all other quantum type.

8. ROTATING TABLES

The process of rotating tables into landscape mode is slightly different in AAS-TeXv6.1. Instead of the rotate command, a new environment has been created to handle this task. To place a single page table in a landscape mode start the table portion with \begin\{rotatetable\} and end with \end\{rotatetable\}. Tables that exceed a print page take a slightly different environment since both rotation and long table printing are required. In these cases start with \begin\{longrotatetable} and end with \end\{longrotatetable}. Table 4 is an example of a multi-page, rotated table. While in the Authorea article view it looks like a normal table, it renders in lanscape mode when exported to PDF.

Table 4. Observable Characteristics of Galactic/Magellanic Cloud novae with X-ray observations

Name	V_{max}	Date	t ₂	$_{ m FWHM}$	E(B-V)	N_H	Period	О	Dust?	RN?
	(mag)	(Df)	(p)	$({\rm km~s^{-1}})$	(mag)	(cm^{-2})	(b)	(kpc)		
CI Aql	8.83 (1)	2451665.5 (1)	32 (2)	2300 (3)	0.8±0.2 (4)	1.2e+22	0.62 (4)	6.25±5 (4)	z	Y
${\rm CSS081007}$:	2454596.5	:	:	0.146	1.1e + 21	1.77 (5)	4.45 ± 1.95 (6)	:	:
GQ Mus	7.2 (7)	2445352.5 (7)	18 (7)	1000 (8)	0.45(9)	3.8e + 21	0.059375(10)	4.8 ± 1 (9)	N (7)	:
IM Nor	7.84 (11)	2452289 (2)	50 (2)	1150 (12)	$0.8\pm0.2(4)$	8e+21	0.102(13)	4.25 ± 3.4 (4)	Z	Y
KT Eri	5.42(14)	2455150.17 (14)	6.6(14)	3000 (15)	0.08(15)	5.5e + 20	:	6.5(15)	Z	M
LMC 1995	10.7(16)	2449778.5 (16)	$15\pm 2 (17)$:	0.15(203)	7.8e + 20	:	50	:	:
LMC 2000	11.45(18)	2451737.5 (18)	$9\pm 2 (19)$	1700(20)	0.15(203)	7.8e + 20	:	50	:	:
$_{ m LMC}$ 2002	11.5(21)	2453700.5(21)	63 (22)	900 (23)	0.15(203)	1e+21	:	50	M(24)	:
$_{ m LMC}$ 2009a	10.6(25)	2454867.5 (25)	4±1	3900(25)	0.15(203)	5.7e + 20	1.19(26)	50	z	X
$SMC\ 2005$	10.4(27)	2453588.5(27)	:	3200(28)	:	5e + 20	:	61	:	:
QY Mus	8.1 (29)	2454739.90(29)	:09	:	0.71 (30)	4.2e + 21	:	:	M	:
m RS~Oph	4.5(31)	2453779.44 (14)	7.9 (14)	3930 (31)	0.73(32)	2.25e + 21	456 (33)	1.6 ± 0.3 (33)	N (34)	Y
U Sco	8.05(35)	2455224.94 (35)	1.2 (36)	7600 (37)	0.2 ± 0.1 (4)	1.2e + 21	1.23056 (36)	12 ± 2 (4)	Z	¥
V1047 Cen	8.5 (38)	2453614.5(39)	6 (40)	840 (38)	:	1.4e + 22	:	:	:	:
V1065 Cen	8.2 (41)	2454123.5 (41)	11 (42)	2700 (43)	0.5 ± 0.1 (42)	3.75e + 21	:	9.05 ± 2.8 (42)	Y(42)	:
$V1187~\mathrm{Sco}$	7.4 (44)	2453220.5 (44)	7: (45)	3000 (44)	1.56(44)	8.0e + 21	:	4.9 ± 0.5 (44)	Z	:
$V1188~{ m Sco}$	8.7 (46)	2453577.5 (46)	7 (40)	1730 (47)	:	5.0e + 21	:	7.5 (39)	:	:
V1213 Cen	8.53(48)	2454959.5(48)	11 ± 2 (49)	2300(50)	2.07 (30)	1.0e + 22	:	:	:	:
m V1280~Sco	3.79(51)	2454147.65(14)	21 (52)	640 (53)	0.36(54)	1.6e + 21	:	1.6 ± 0.4 (54)	Y(54)	:
m V1281~Sco	8.8 (55)	2454152.21 (55)	15:	1800 (56)	0.7(57)	3.2e + 21	:	:	Z	:
m V1309~Sco	7.1 (58)	2454714.5 (58)	23 ± 2 (59)	(09) 029	1.2(30)	4.0e + 21	:	•	•	÷
m V1494~Aql	3.8(61)	2451515.5 (61)	$6.6\pm0.5~(61)$	1200(62)	0.6 (63)	3.6e + 21	0.13467 (64)	1.6 ± 0.1 (63)	Z	:
V1663 Aql	10.5(65)	2453531.5(65)	17 (66)	1900 (67)	2: (68)	1.6e + 22	:	8.9 ± 3.6 (69)	Z	:

Table 4 continued on next page

Table 4 (continued)

Namo	^	Ω•+ο	+	FWHM	F(B V)	;	Doriod		Dust?	BN3
lvame	V max	Date	72	r w mw	E(D-V)	H_{NI}	reriod	٦	D msr.	EN S
	(mag)	(DD)	(p)	$({\rm km~s^{-1}})$	(mag)	(cm^{-2})	(p)	(kpc)		
V1974 Cyg	4.3 (70)	2448654.5 (70)	17 (71)	2000 (19)	0.36±0.04 (71)	2.7e+21	0.081263 (70)	1.8 ± 0.1 (72)	Z	:
$V2361~\mathrm{Cyg}$	9.3 (73)	2453412.5 (73)	6 (40)	3200(74)	1.2: (75)	7.0e + 21	:	:	Y(40)	:
m V2362~Cyg	7.8 (76)	2453831.5 (76)	9 (77)	1850 (78)	0.575 ± 0.015 (79)	4.4e + 21	0.06577(80)	7.75 ± 3 (77)	Y (81)	:
V2467 Cyg	6.7(82)	2454176.27 (82)	7 (83)	950(82)	1.5(84)	1.4e + 22	0.159(85)	3.1 ± 0.5 (86)	M(87)	:
V2468 Cyg	7.4 (88)	2454534.2 (88)	10:	1000 (88)	0.77 (89)	1.0e + 22	0.242(90)	:	Z	:
V2491 Cyg	7.54(91)	2454567.86 (91)	4.6(92)	4860 (93)	0.43(94)	4.7e + 21	0.09580: (95)	10.5(96)	Z	M
V2487 Oph	9.5 (97)	2450979.5 (97)	6.3 (98)	10000 (98)	0.38 ± 0.08 (98)	2.0e + 21	:	27.5 ± 3 (99)	N(100)	Y~(101)
m V2540~Oph	8.5 (102)	2452295.5 (102)	:	:	:	2.3e + 21	0.284781 (103)	5.2 ± 0.8 (103)	Z	:
$V2575~\mathrm{Oph}$	11.1 (104)	2453778.8 (104)	20:	560 (104)	1.4 (105)	3.3e + 21	:	:	N(105)	:
$V2576~\mathrm{Oph}$	9.2 (106)	2453832.5 (106)	<i>∞</i>	1470 (106)	0.25(107)	2.6e + 21	:	:	z	:
m V2615~Oph	8.52(108)	2454187.5 (108)	26.5(108)	800 (109)	0.9 (108)	3.1e + 21	:	3.7 ± 0.2 (108)	Y (110)	:
m V2670~Oph	9.9 (111)	2454613.11 (111)	15:	600(112)	1.3: (113)	2.9e + 21	:	:	N (114)	:
m V2671~Oph	11.1 (115)	2454617.5 (115)	⊗	1210 (116)	2.0 (117)	3.3e + 21	:	:	M(117)	:
m V2672~Oph	10.0 (118)	2455060.02 (118)	2.3 (119)	8000 (118)	1.6 ± 0.1 (119)	4.0e + 21	:	$19\pm 2 (119)$:	M
V351 Pup	6.5(120)	2448617.5 (120)	16(121)	:	0.72 ± 0.1 (122)	6.2e + 21	0.1182 (123)	2.7 ± 0.7 (122)	z	:
V382 Nor	8.9(124)	2453447.5 (124)	12(40)	1850 (23)	:	1.7e + 22	:	:	:	:
V382 Vel	2.85 (125)	2451320.5 (125)	4.5(126)	2400 (126)	0.05: (126)	3.4e + 21	0.146126 (127)	$1.68\pm0.3\ (126)$	Z	:
$V407~\mathrm{Cyg}$	6.8(128)	2455266.314 (128)	5.9(129)	2760 (129)	0.5 ± 0.05 (130)	8.8e + 21	15595 (131)	2.7(131)	:	Y
V458 Vul	8.24 (132)	2454322.39 (132)	7 (133)	1750 (134)	0.6(135)	3.6e + 21	0.06812255 (136)	8.5 ± 1.8 (133)	N(135)	:
m V459~Vul	7.57 (137)	2454461.5 (137)	18(138)	910 (139)	1.0 (140)	5.5e + 21	:	3.65 ± 1.35 (138)	Y(140)	:
$V4633~\mathrm{Sgr}$	7.8 (141)	2450895.5 (141)	$19\pm 3 (142)$	1700(143)	0.21(142)	1.4e + 21	0.125576 (144)	8.9 ± 2.5 (142)	Z	:
m V4643~Sgr	8.07 (145)	2451965.867 (145)	4.8(146)	4700 (147)	1.67 (148)	1.4e + 22	:	3 (148)	Z	:
m V4743~Sgr	5.0(149)	2452537.5 (149)	9(150)	2400 (149)	0.25(151)	1.2e + 21	0.281(152)	$3.9\pm0.3~(151)$	Z	:
m V4745~Sgr	7.41 (153)	2452747.5 (153)	8.6(154)	1600 (155)	0.1(154)	9.0e + 20	0.20782 (156)	$14\pm 5 (154)$:	:
V476 Sct	10.3(157)	2453643.5 (157)	15(158)	•	1.9 (158)	1.2e + 22	:	$4\pm 1 (158)$	M(159)	:

Table 4 continued on next page

Table 4 (continued)

Name	V	Date	ţ	FWHM	E(B-V)	Z	Period		Dust?	RN3
	rpau.		7			H		1		
	(mag)	(JD)	(p)	$(\mathrm{km}\;\mathrm{s}^{-1})$	(mag)	(cm^{-2})	(p)	(kpc)		
V477 Sct	9.8 (160)	2453655.5 (160)	3 (160)	2900 (161)	1.2: (162)	4e+21	:		M (163)	:
m V5114~Sgr	8.38 (164)	8.38 (164) 2453081.5 (164)	11 (165)	2000 (23)	:	1.5e + 21	:	7.7 ± 0.7 (165) N (166)	N(166)	:
m V5115~Sgr	7.7 (167)	2453459.5 (167)	7 (40)	1300 (168)	0.53(169)	2.3e + 21	:	:	N(169)	:
m V5116~Sgr	8.15(170)	2453556.91 (170)	6.5(171)	970 (172)	0.25(173)	1.5e + 21	0.1238(171)	$11\pm 3 \ (173)$	N(174)	:
$V5558~{ m Sgr}$	6.53(175)	2454291.5 (175)	125 (176)	1000 (177)	0.80(178)	1.6e + 22	:	$1.3\pm0.3\ (176)$	N(179)	:
m V5579~Sgr	5.56(180)	2454579.62 (180)	7:	1500(23)	1.2(181)	3.3e + 21	:	:	Y(181)	:
$V5583~\mathrm{Sgr}$	7.43(182)	2455051.07 (182)	5:	2300 (182)	0.39(30)	2.0e + 21	:	10.5	:	:
m V574~Pup	6.93(183)	2453332.22 (183)	13(184)	2800 (184)	0.5 ± 0.1	6.2e + 21	:	6.5 ± 1	M(185)	:
m V597~Pup	7.0 (186)	2454418.75 (186)	3:	1800 (187)	0.3(188)	5.0e + 21	0.11119 (189)	:	N (188)	:
m V598~Pup	3.46(14)	2454257.79 (14)	$9\pm1 (190)$:	0.16 (190)	1.4e + 21	:	2.95 ± 0.8 (190)	:	:
$V679~{ m Car}$	7.55(191)	2454797.77 (191)	20:	:	:	1.3e + 22	:	:	÷	:
V723 Cas	7.1 (192)	2450069.0 (192)	263 (2)	600 (193)	0.5(194)	2.35e + 21	0.69(195)	$3.86\pm0.23~(196)$	Z	:
V838 Her	5 (197)	2448340.5 (197)	2 (198)	:	0.5 ± 0.1 (198)	2.6e + 21	0.2975 (199)	$3\pm 1 (198)$	Y(200)	:
XMMSL1 J06 12 (201)	12 (201)	2453643.5 (202)	$8\pm 2 (202)$:	0.15(203)	8.7e + 20	:	50	÷	:

REFERENCES

Hanisch, R. J., & Biemesderfer, C. D.

Lamport, L. 1994

Vogt, F. P. A. D. M. A.

Vogt, F. P. A., D. M. A. K. L. J. e. a. 2014